

GOVERNMENT OF KARNATAKA

DEPARTMENT OF HEALTH & FAMILY WELFARE

COVID-19

MEDIA BULLETIN

DATE: 11.01.2023

The first case of Corona Virus infection, which has caused a pandemic resulting in catastrophic health implications and human miseries throughout the globe, was detected in state on 08.03.2020. It was a case of international traveler returning to Bengaluru Urban.

A robust surveillance system with elaborate contingency plan is in place for limiting the spread of the disease.

In the fight against COVID-19 pandemic an effective intervention in the form of COVID vaccination has been implemented in Karnataka since January 16th 2021 as per Government of India operational guidelines.

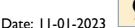
The state is addressing the ongoing challenge of COVID 19 through the 5 pillars of Management i.e., "Test- Track- Treat- Vaccinate and Adherence to COVID Appropriate Behaviour".

1	Today's Discharges	61
2	Total Discharges	4031896
3	Today's Tests Conducted	12560
4	Total Tests Conducted	69834660
5	New Cases Reported Today (10.01.2023, 00:00 to 23:59)	45
6	Total Active Cases	194
7	Today's Deaths Reported	0
8	Total Covid Deaths	40266
9	Total Positive Cases	4072398
10	Positivity Rate for the day (10.01.2023, 00:00 to 23:59)	0.35%
11	Weekly Total Positivity Rate [#]	0.34%
12	Case Fatality Rate (CFR) for the day (10.01.2023, 00:00 to 23:59)	0.00
13	Weekly Case Fatality Rate [#]	0.00

From 05-01-2023 to 11.01.2023

		CUMULATIVE						
SI. No	Intl Airport	No of Intl flights	No of passengers	Passenger tested	Result Recived	Positive Reports	Positive (Jan - 2023)	Positive since 2020
1	Bengaluru	27	4497	116	122	0	9	3607
2	Managaluru	5	568	11	8	0	0	678

	Particulars	Cumulative
Α	Total Passengers screened at Air ports	2186029
В	Total Passengers tested at Airports	68811











Source: covvii	Source: CoWIN Portal district wise report									
	Day 725 (till 3:30 PM)	Cumulative (16.01.2021 to 11.01.2023)								
Achievement of HCW 1st dose	0	766603								
Achievement of HCW 2nd dose	4	766903								
Achievement of HCW Precaution Dose	47	534385								
Achievement of FLW 1st dose	1	946341								
Achievement of FLW 2nd dose	7	949249								
Achievement of FLW Precaution Dose	56	599350								
Achievement of 12-14 years 1st dose	1	2324873								
Achievement of 12-14 years 2nd dose	2	2150179								
Achievement of 15-17 years 1st dose	67	2815425								
Achievement of 15-17 years 2nd dose	148	2714396								
Achievement of 18-44 years 1st dose	224	29387715								
Achievement of 18-44 years 2nd dose	545	29534829								
Achievement of 44-59yrs 1st dose	26	11599588								
Achievement of 44-59yrs 2nd dose	84	11768989								
Achievement of above 60 years 1st dose	14	7320658								
Achievement of above 60 years 2nd dose	80	7446815								
Achievement of 18+ years Precaution Dose	13675	5884193								
Achievement of 60+ years Precaution Dose	1389	3613022								
Achievement of > 45 years 1st dose	40	18920246								
Achievement of > 45 years 2nd dose	164	19215804								
Total 1st dose administered	333	55161203								
Total 2nd dose administered	870	55331360								
Total Precaution Doses administered	15167	10630950								
Total Achievement	16370	121123513								
Severe AEFIs	0	2								
Serious AEFIs	0	23								

LABORATORY DATA

Test done details -10-01-2023									
Date	Rapid Antigen Detection Test	Total Test							
Today	4278	8282	12560						
Cumulative Total (For 2023 till today)	36610	67502	104112						
Cumulative Total (For 2022)	3165442	9977684	13143126						
Cumulative Total (For year 2021)	6954678	35436679	42391357						
Cumulative Total (for year 2020)	3726803	10469262	14196065						
Cumulative Total (Tilldate)	13883533	55951127	69834660						

	Genome Sequencing COVID -19 Variants identified till date.										
SI.		March 20	21- Dec-2021	Jan-2022	2- Oct-2022	Nove & E	December -2022	Grand Total			
No.	VoC/VoI	VOC % reported contribution		VOC reported	% contributio	VOC reported	% contribution	VOC reported	% contribution		
1	Alpha	156	3.50%	-	-	-		156	0.80%		
2	Beta	8	0.20%	-	-	-		8	0.04%		
3	Delta & its Sublineages	4027	90.70%	599	4.20%	0	0.00%	4626	23.94%		
4	Others (ETA/kappa/ pango)	184	4.10%	683	4.80%	278	37.30%	1145	5.92%		
5	Omicron of Which	66	1.50%	12852	90.90%	467	62.60%	13385	69.28%		
5a	BA 1.1.529	62	93.90.%	1808	14.00%	1	0.21%	1871	13.97%		
5b	BA1	4	6.10%	132	1.00%	0	0.00%	136	1.00%		
5c	BA2	-		9681	75.30%	223	47.70%	9904	73.90%		
5d	BA3	-	-	19	0.14%	0	0.00%	19	0.14%		
5e	BA4	ı	-	102	0.79%	0	0.00%	102	0.76%		
5F	BA5	-	-	1110	8.60%	22	4.71%	1132	8.45%		
	(i) XBB					221	47.30%	221	1.65%		
	Total	4441		14134		745		19320			

^{*}Data received from SSU.











Programmatic Updates

Mental Health Counselling Data (held on 10.01.2023)

No of patients counselled	Cumulative No of patients counselled
18	2807328

1	Karnataka has operationalised State Control Room & District Control Room for real time monitoring, address
	COWIN portal issues, AEFI queries and media scanning.
02	"Corona Watch" Mobile AP-P- can be downloaded from https://covid19.karnataka.gov.inln this app you can see
	the spots visited by Positive Patients up to 14 days Prior to testing Positive. Also, it shows the nearest First
	Respondent Hospitals and Helpline numbers.
03	During the COVID-19 lockdown period, for assisting public on fever, cold, cough & respiratory
	Problems a unique helpline Number 14410 called "Apthamitra" has been started by Government of
	Karnataka. 210 lines have been reserved for receiving calls of COVID-19.
04	To know the Result of the Covid test using SRF ID, please followthe link-
	https://www.covidwar.karnataka.gov.in/service1

Appeal to Public: Any individual who has been in personal contact with COVID-19 infected person must remain in Home Isolation irrespective of having any symptoms or not. Also, should self-notify if symptomatic to nearest Government Hospital or free call "Aptamitra" Helpline 14410. Follow COVID appropriate behavior such as maintain personal hygiene, wear mask covering both nose and mouth, use tissue paper/handkerchief while coughing or sneezing, frequently wash hands with soap and water or use hand sanitizer, maintain social distance and avoid attending mass social gatherings etc.,

Help us to Help you ←-----Stay Home, Be Safe
Let us fight COVID-19 together

All the Guidelines and Advisories are available at State Health and Family Welfare Department Website:

https://karunadu.karnataka.gov.in/hfw/kannada/Pages/covid-19.aspx

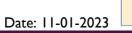
Govt. of Karnataka Official COVID-19 Information Website:

http://covid19.karnataka.gov.in

Date: 11-01-2023

COVID-19 Vaccination Program Information:

	District wise COVID-19 vaccination coverage Cumulative till 11.01.2023, 3:30 PM (Source: District wise coverage in CoWIN Portal)																					
		20000	10000000		Cı	umulat	ive till							overage	in CoWI							
	District	Achievem	ent Health C	are Worker	Achieven	ent Front L	ine Worker		ent of 12-14 ears		ent of 15-17 ars		ent of 18-44 ars	Achievement	of 45+ years	Achievement of 18+ years	Achievement of 60+ years		Total Ad	chievement		
l.No.		1st Dose	2nd Dose	Precaution Dose	1st Dose	2nd Dose	Precaution Dose	1st Dose	2nd Dose	1st Dose	2nd Dose	1st Dose	2nd Dose	1st Dose	2nd Dose	Precaution Dose	Precaution Dose	1st Dose	2nd Dose	Precaution Dose	Yotal Doses Administered	
1	BBMP	210410	207206	97509	382027	373535	142035	297232	254156	361155	353750	5755388	5660369	2677522	2642637	740503	395442	9683734	9491653	1375489	20550876	
2	Belagavi	44526	44844	38032	69152	69207	55712	188091	177662	232781	227528	2092895	2141068	1438579	1477586	347085	287239	4066024	4137895	728068	8931987	
3	Mysore	40375	40872	26564	36040	36577	21320	109409	108266	135320	134848	1388778	1406980	1035417	1055083	440500	207605	2745339	2782626	695989	6223954	
4	Bellary	22180	22584	19870	21522	21518	14443	126598	119997	157170	151418	1304613	1324375	749106	770179	360748	137895	2381189	2410071	532956	5324216	
5	Tumkur	22969	23062	19792	20663	21941	14408	90168	81739	100651	96699	1077274	1077246	914859	927606	163521	110439	2226584	2228293	308160	4763037	
б	Kalaburgi	23724	24003	13833	25976	26071	17101	120383	105082	151088	129033	1159314	1183288	658542	685722	112175	73376	2139027	2153199	216485	4508711	
7	Vijayapura	16706	16989	12439	27565	27573	23826	100525	98473	118088	106921	1036449	1015594	640312	645016	232640	122422	1939645	1910566	391327	4241538	
Ж	Dakshina Kannada	50264	48851	29921	14148	14561	12163	71764	67971	96000	95074	946224	954792	707620	712538	99748	86789	1886020	1893787	228621	4008428	
9	Dharwad	22160	22251	19629	18317	18847	19952	74375	64792	84025	79555	902713	907017	567495	582452	172666	92490	1669085	1674914	304737	3648736	
10	Hassan	17500	17787	14053	18294	18898	13669	51464	49004	60605	58073	734195	741323	610301	623259	216645	183735	1492359	1508344	428102	3428805	
11	Mandya	15343	15590	13930	14441	15036	13519	54427	51484	60344	59906	691515	715174	633265	653014	214814	180915	1469335	1510204	423178	3402717	
12	Bagalkot	18111	18316	13452	26214	26178	13566	81910	71988	93031	88408	840966	835601	538090	543629	101046	86726	1598322	1584120	214790	3397232	
13	Raichur	14963	15290	13260	11493	11942	12086	86775	82066	82592	81047	873934	881216	465350	475123	182207	75507	1535107	1546684	283060	3364851	
14	Bangalore Urban	35048	34240	20734	28904	30700	28787	56462	50752	62307	61360	949728	928004	388575	377253	205595	64880	1521024	1482309	319996	3323329	
15	Chitradurga	13632	14281	14828	29999	29674	32989	60740	54835	75406	73270	700809	706625	541136	549360	139413	131488	1421722	1428045	318718	3168485	
16	Shimoga	23171	22797	13620	18196	18047	9203	58274	49861	72257	69884	735757	729392	555588	562432	123764	73838	1463243	1452413	220425	3136081	
17	Davanagere	15957	15941	11693	15942	16324	8337	54102	53396	79799	79120	697301	705276	519593	532536	191823	102183	1382694	1402593	314036	3099323	
18	Bidar	13603	13863	11397	22582	22945	16750	73134	67095	87229	84638	739534	763773	487431	510205	93599	77161	1423513	1462519	198907	3084939	
19	Kolar	14829	15154	13669	17451	18117	19125	55059	51969	76033	72651	721524	749681	452153	470831	187926	128846	1337049	1378403	349566	3065018	
20	Haveri	9738	9896	8655	9052	9503	8378	59515	59135	76737	73309	727713	729946	460306	471124	111354	75562	1343061	1352913	203949	2899923	
21	Koppal	10231	10362	11053	12268	12633	12470	67181	66478	84049	82472	626408	620416	355362	366372	198172	88293	1155499	1158733	309988	2624220	
72	Uttar Kannada	15452	15546	13320	11067	11391	9312	44645	44058	57304	56262	575178	578168	472849	482315	126826	95006	1176495	1187740	244464	2608699	
23	Udupi	24295	24328	18853	7315	7576	6851	35901	35876	49361	48957	510602	506821	463458	463229	132670	144548	1090932	1086787	302922	2480641	
24	Chikkaballapur	9716	9917	8899	10768	11064	8796	44788	43144	59063	58221	546715	546238	417615	425194	176076	92128	1088665	1093778	285899	2468342	
25	Yadgir	6254	6430	6408	17768	17807	12717	63198	52338	63322	58141	529600	547732	290149	306055	178016	59198	970291	988503	256339	2215133	
26	Ramanagara	9262	9591	9085	12907	13415	13425	34080	31281	40082	38775	450372	462618	357859	365589	128002	119502	904562	921269	270014	2095845	
27	Bangalore Rural	11353	11615	9598	17598	18579	15765	39917	37789	41382	40036	512842	552060	297300	297668	133722	50502	920392	957747	209587	2087726	
28	Chikamagalur	10132	10313	8326	7874	8245	4875	33889	33572	42414	42155	423039	435042	379071	383939	122012	74716	896419	913266	209929	2019614	
29	Gadag	10367	10521	9152	8980	9231	7016	41930	38755	59184	57720	487385	480140	313443	317528	79644	61586	921289	913895	157398	1992582	
30	Chamarajanagar	7991	8109	7054	7016	7221	6391	30428	28833	32327	31756	427941	419781	351587	357629	109287	92003	857290	853329	214735	1925354	
31	Kodagu	6341	6354	5757	4802	4893	4363	18509	18332	24319	23409	221009	229073	180313	182701	61994	41002	455293	464762	113116	1033171	
	Total	766603	766903	534385	946341	949249	599350	2324873	2150179	2815425	2714396	29387715	29534829	18920246	19215804	5884193	3613022	55161203	55331360	10630950	121123513	











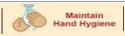
	Districtwise Abstract of COVID-19									
SI. No	District Name	Today's Positives	Total Positives	Today's Discharges	Total Discharges	Total Active Cases	Today's Reported Covid Deaths	Total Covid Deaths	Death due to Non- Covid reasons#	
1	Bagalakote	0	41209	0	40838	2	0	369	0	
2	Ballari	0	117394	1	115605	0	0	1787	2	
3	Belagavi	0	101828	0	100816	4	0	1006	2	
4	Bengaluru Rural	0	80375	0	79461	2	0	912	0	
5	Bengaluru urban	40	1877066	60	1859923	152	0	16990	1	
6	Bidar	0	30055	0	29631	0	0	420	4	
7	Chamarajanagara	0	44380	0	43838	3	0	528	11	
8	Chikkaballapura	0	56173	0	55709	1	0	462	1	
9	Chikkamagaluru	0	58083	0	57676	0	0	407	0	
10	Chitradurga	0	46601	0	46355	4	0	242	0	
11	Dakshina Kannada	0	137194	0	135331	1	0	1852	10	
12	Davanagere	1	58176	0	57547	1	0	628	0	
13	Dharwada	0 86392		0	84976	0	0	1409	7	
14	Gadag	0	30696	0	30357	0	0	339	0	
15	Hassana	0	145828	0	144515	2	0	1309	2	
16	Haveri	0	27226	0	26552	0	0	674	0	
17	Kalaburagi	0	77653	0	76762	0	0	891	0	
18	Kodagu	0	50864	0	50506	3	0	354	1	
19	Kolara	0	64205	0	63535	3	0	667	0	
20	Koppala	0	41586	0	41042	0	0	544	0	
21	Mandya	1	102450	0	101736	2	0	712	0	
22	Mysuru	1	233989	0	231412	4	0	2573	0	
23	Raichuru	0	46324	0	45955	0	0	369	0	
24	Ramanagara	1	31324	0	30974	1	0	349	0	
25	Shivamogga	1	84660	0	83508	6	0	1145	1	
26	Tumakuru	0	160876	0	159653	0	0	1223	0	
27	Udupi	0	96456	0	95904	2	0	550	0	
28	Uttara Kannada	0	72042	0	71222	1	0	819	0	
29	Vijayapura	0	41232	0	40710	0	0	522	0	
30	Yadagiri	0	30025	0	29814	0	0	211	0	
31	Others*	0	36	0	33	0	0	3	0	
	Total	45	4072398	61	4031896	194	0	40266	42	

 $^{{\}it ^{\Lambda}Others\ include\ Cases\ of\ other\ States\ and\ International\ Quarantined\ Passengers.}$ #Cumulative total of Non COVID deaths reported till today.}

^{*}Backlog cases approved by BBMP









Annexure – I

	Today's Discharges									
Sl.No	District Name	Total	Patient Number*							
31.140	District Name	Total	Tatient Namber							
1	Bagalakote	0	0							
2	Ballari	1	4128641							
3	Belagavi	0	0							
4	Bengaluru Rural	0	0							
5	Bengaluru Urban	60	4079521 4125266 4125285 4125287 4125308 4125316 4125789 4125953 4128567 4128571 4128591 4128592 4128596 4128601 4128628 4128630 4128631 4128632 4128633 4128637 4128639 4128644 4128646 4128656 4128625 4128634 4128588 4128602 4128604 4128607 4128612 4128586 4128618 4128621 4128597 4128599 4128600 4128623 4128649 4128660 4128590 4128595 4128565 4128594 4128603 4128609 4128622 4128626 4128636 4128638 4128642 4128643 4128645 4128650 4128652 4128653 4128654 4128655 4128657 4128771							
6	Bidar	0	0							
7	Chamarajanagara	0	0							
8	Chikkaballapura	0	0							
9	Chikkamagaluru	0	0							
10	Chitradurga	0	0							
11	DakshinaKannada	0	0							
12	Davanagere	0	0							
13	Dharwada	0	0							
14	Gadag	0	0							
15	Hassana	0	0							
16	Haveri	0	0							
17	Kalaburagi	0	0							
18	Kodagu	0	0							
19	Kolara	0	0							
20	Koppala	0	0							
21	Mandya	0	0							
22	Mysuru	0								
23	Raichuru	0	0							
24	Ramanagara	0								
25	Shivamogga	0	0 0							
26	Tumakuru	0								
27	Udupi	0								
28	Uttara Kannada	0	0							
29	Vijayapura	0	0							
30	Yadagiri	0	0							
	Total	61								

^{*} Patient numbers are State P Code

Annexure - 2

Date: 11-01-2023

No COVID-19 Death reported today.





